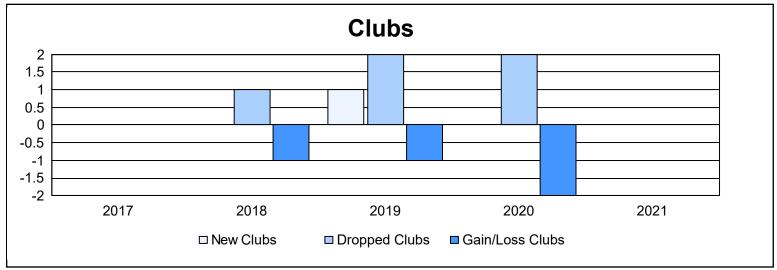
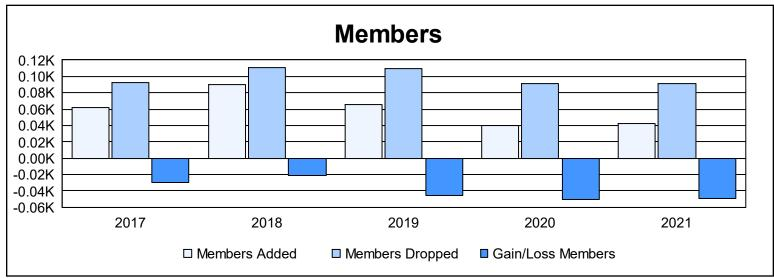
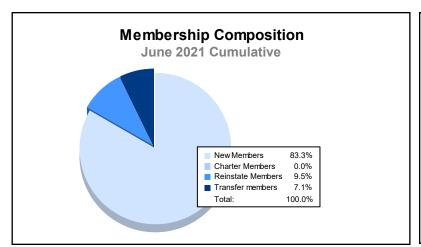
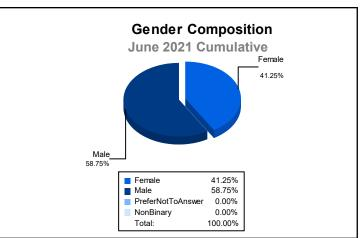
District 6 C As of June 2021 Cumulative

Year	New Clubs	Dropped Clubs	Gain/ Loss Clubs	New Members	Charter Members	Reinstate Members	Transfer Members	Total Member Added	Total Members Dropped	Gain/ Loss Members
2016-2017	0	0	0	57	0	4	1	62	92	-30
2017-2018	0	1	-1	79	0	1	10	90	111	-21
2018-2019	1	2	-1	29	35	0	1	65	110	-45
2019-2020	0	2	-2	33	0	3	4	40	91	-51
2020-2021	0	0	0	35	0	4	3	42	91	-49
Average	0	1	-1	47	7	2	4	60	99	-39









MBR0065 Page 2 of 2 5/10/2022 2:54:08AM